BELLARMINE UNIVERSITY

Book In Common Report - Fall 2017

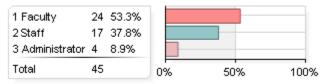
Book In Common Survey - Fall 2017

Project Audience Public Responses Received 45 Response Ratio 0%

Creation Date Tue, Oct 31, 2017

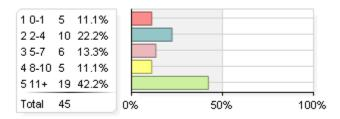


I am:



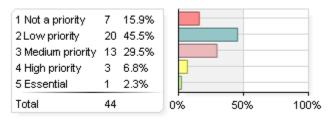
Statistics	Value
Response Count	45
Mean	1.6
Median	1.0
Mode	1
Standard Deviation	+/-0.7
Population Standard Deviation	+/-0.7
Standard Error (base on SD)	+/-0.1
Standard Error (base on PSD)	+/-0.1

I have been at Bellarmine for ____ years.



Statistics	Value
Response Count	45
Mean	3.5
Median	4.0
Mode	5
Standard Deviation	+/-1.5
Population Standard Deviation	+/-1.5
Standard Error (base on SD)	+/-0.2
Standard Error (base on PSD)	+/-0.2

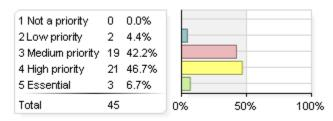
In your opinion, what is the current priority level of the Book In Common at Bellarmine University?



Value
44
2.3

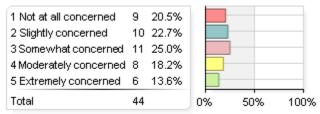
Median	2.0
Mode	2
Standard Deviation	+/-0.9
Population Standard Deviation	+/-0.9
Standard Error (base on SD)	+/-0.1
Standard Error (base on PSD)	+/-0.1

In your opinion, what priority level should the Book In Common receive at Bellarmine University?



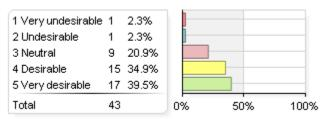
Statistics	Value
Response Count	45
Mean	3.6
Median	4.0
Mode	4
Standard Deviation	+/-0.7
Population Standard Deviation	+/-0.7
Standard Error (base on SD)	+/-0.1
Standard Error (base on PSD)	+/-0.1

Please rate your current level of concern regarding the Book In Common Program at Bellarmine University:



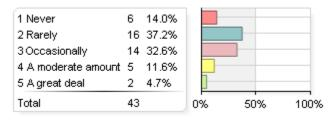
Statistics	Value
Response Count	44
Mean	2.8
Median	3.0
Mode	3
Standard Deviation	+/-1.3
Population Standard Deviation	+/-1.3
Standard Error (base on SD)	+/-0.2
Standard Error (base on PSD)	+/-0.2

Please rate the level of desirability for a revised Book In Common Program at Bellarmine University:



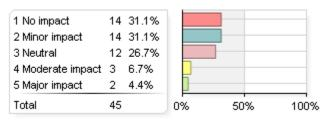
Statistics	Value
Response Count	43
Mean	4.1
Median	4.0
Mode	5
Standard Deviation	+/-1.0
Population Standard Deviation	+/-0.9
Standard Error (base on SD)	+/-0.1
Standard Error (base on PSD)	+/-0.1

In your role, how frequently do you interact with the Book In Common?



Statistics	Value
Response Count	43
Mean	2.6
Median	2.0
Mode	2
Standard Deviation	+/-1.0
Population Standard Deviation	+/-1.0
Standard Error (base on SD)	+/-0.2
Standard Error (base on PSD)	+/-0.2

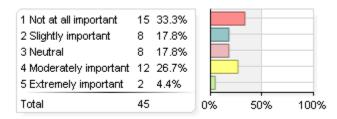
Please rate the level of impact of the Book In Common on your role at Bellarmine University:



Statistics	Value
Response Count	45
Mean	2.2
Median	2.0

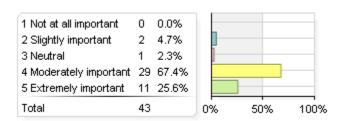
Mode	1, 2
Standard Deviation	+/-1.1
Population Standard Deviation	+/-1.1
Standard Error (base on SD)	+/-0.2
Standard Error (base on PSD)	+/-0.2

Please rate the level of importance the Book In Common has on institutional culture at Bellarmine University:



Statistics	Value
Response Count	45
Mean	2.5
Median	2.0
Mode	1
Standard Deviation	+/-1.3
Population Standard Deviation	+/-1.3
Standard Error (base on SD)	+/-0.2
Standard Error (base on PSD)	+/-0.2

Please rate the level of importance the Book In Common *should* have on institutional culture at Bellarmine University:



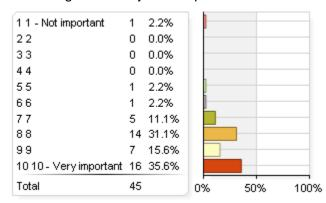
Statistics	Value
Response Count	43
Mean	4.1
Median	4.0
Mode	4
Standard Deviation	+/-0.7
Population Standard Deviation	+/-0.7
Standard Error (base on SD)	+/-0.1
Standard Error (base on PSD)	+/-0.1

On a scale of 1 (not important) to 10 (very important), please rate how important the Book In Common should be for:

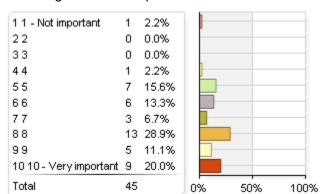
Competency Statistics Value

Mean	8.3
Median	8.0
Mode	10
Standard Deviation	+/-1.8
Standard Error (base on SD)	+/-0.1
Population Standard Deviation	+/-1.8
Standard Error (base on PSD)	+/-0.1

1. Building community on campus



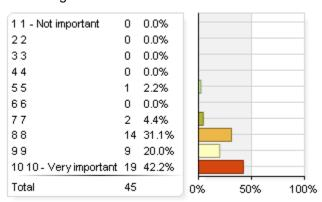
2. Se	etting	academic	expectations
-------	--------	----------	--------------



Statistics	Value
Response Count	45
Mean	8.5
Median	9.0
Mode	10
Standard Deviation	+/-1.7
Population Standard Deviation	+/-1.7
Standard Error (base on SD)	+/-0.3
Standard Error (base on PSD)	+/-0.3

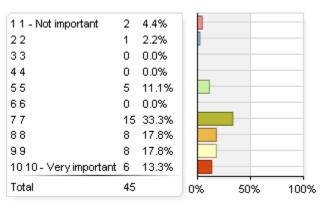
Statistics	Value
Response Count	45
Mean	7.5
Median	8.0
Mode	8
Standard Deviation	+/-2.0
Population Standard Deviation	+/-2.0
Standard Error (base on SD)	+/-0.3
Standard Error (base on PSD)	+/-0.3

3. Starting a conversation



Statistics	Value
Response Count	45
Mean	8.9
Median	9.0
Mode	10
Standard Deviation	+/-1.1
Population Standard Deviation	+/-1.1

4. Encouraging students to become involved in social activism



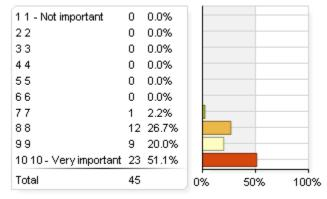
Statistics	Value
Response Count	45
Mean	7.3
Median	7.0
Mode	7
Standard Deviation	+/-2.2

Standard Error (base on SD)	+/-0.2
Standard Error (base on PSD)	+/-0.2

Population Standard Deviation	+/-2.1
Standard Error (base on SD)	+/-0.3
Standard Error (base on PSD)	+/-0.3

6. Student development

5. Inspiring thoughtfulness or critical thinking

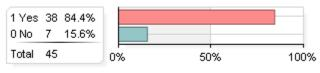


1 1 - Not important	0	0.0%				
22	0	0.0%				_
33	0	0.0%				
4 4	1	2.2%	-			
55	2	4.4%				
66	4	8.9%		_		
77	7	15.6%				_
88	8	17.8%				_
99	13	28.9%				_
10 10 - Very important	10	22.2%				
Total	45		0%		50%	100%

Statistics	Value
Response Count	45
Mean	9.2
Median	10.0
Mode	10
Standard Deviation	+/-0.9
Population Standard Deviation	+/-0.9
Standard Error (base on SD)	+/-0.1
Standard Error (base on PSD)	+/-0.1

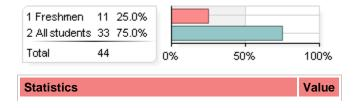
Statistics	Value
Response Count	45
Mean	8.2
Median	9.0
Mode	9
Standard Deviation	+/-1.6
Population Standard Deviation	+/-1.6
Standard Error (base on SD)	+/-0.2
Standard Error (base on PSD)	+/-0.2

Should Book In Common Reading be required?



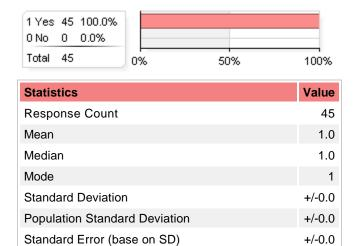
Statistics	Value
Response Count	45
Mean	0.8
Median	1.0
Mode	1
Standard Deviation	+/-0.4
Population Standard Deviation	+/-0.4
Standard Error (base on SD)	+/-0.1
Standard Error (base on PSD)	+/-0.1

Should Book In Common Reading be only for freshmen or for all students?



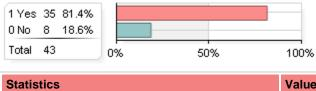
Response Count	44
Mean	1.8
Median	2.0
Mode	2
Standard Deviation	+/-0.4
Population Standard Deviation	+/-0.4
Standard Error (base on SD)	+/-0.1
Standard Error (base on PSD)	+/-0.1

Should we invite the author of a Book In Common to campus to speak?



Should Bellarmine University incorporate the Book In Common into our common curriculum?

+/-0.0



Standard Error (base on PSD)

Statistics	Value
Response Count	43
Mean	0.8
Median	1.0
Mode	1
Standard Deviation	+/-0.4
Population Standard Deviation	+/-0.4
Standard Error (base on SD)	+/-0.1
Standard Error (base on PSD)	+/-0.1