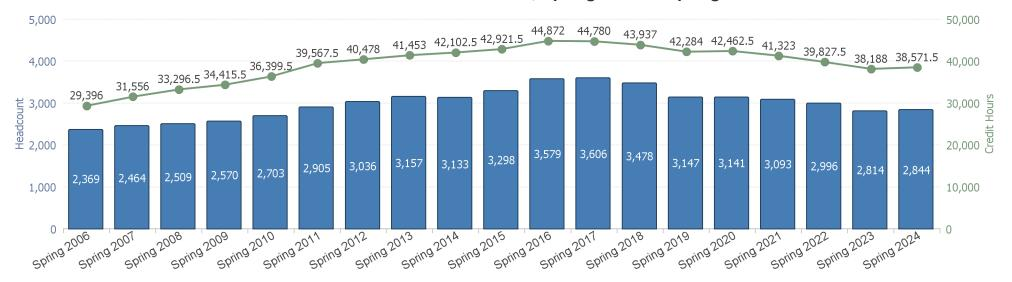
Bellarmine University Office of Institutional Research & Effectiveness

Census Headcount and Credit Hours Summary for Spring 2024

	Headcount			Credit Hours		
	Full-Time	Part-Time	Subtotal	Full-Time	Part-Time	Subtotal
Undergraduate						
Degree-Seeking	2,096	68	2,164	31,566.5	504.0	32,070.5
Not Degree-Seeking	4	57	61	52.0	333.0	385.0
Subtotal	2,100	125	2,225	31,618.5	837.0	32,455.5
Graduate						
Degree-Seeking	515	91	606	5,862.0	212.0	6,074.0
Not Degree-Seeking	1	12	13	6.0	36.0	42.0
Subtotal	516	103	619	5,868.0	248.0	6,116.0
Grand Total	2,616	228	2,844	37,486.5	1,085.0	38,571.5

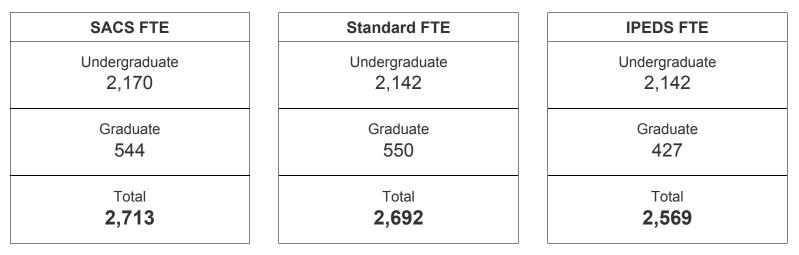
All New and Returning Students in Spring 2024

Headcount and Credit Hours Trend, Spring 2006 to Spring 2024



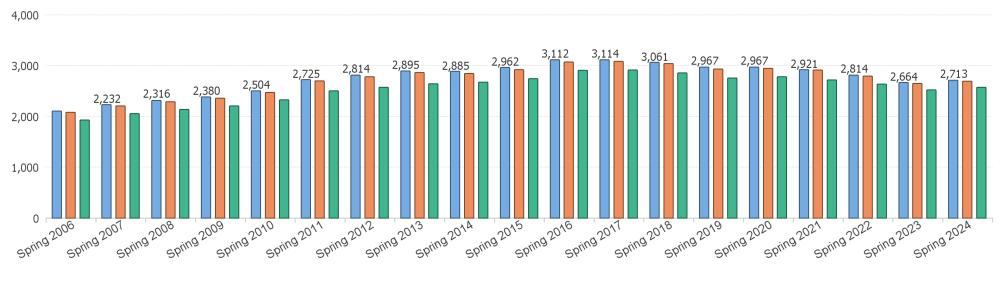
Bellarmine University Office of Institutional Research & Effectiveness

Census Headcount and Credit Hours Summary for Spring 2024



Full Time Equivalence (FTE) in Spring 2024

FTE Trend, Spring 2006 to Spring 2024



SACS FTE Standard FTE IPEDS FTE