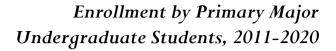


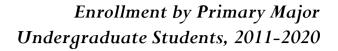


Primary Major	2011	2012	2013	2014	2015	2016	2017	2018	2019	2020
ellarmine College	1,015	1,072	1,116	1,152	1,221	1,254	1,202	1,209	1,190	1,166
Actuarial Science	18	20	18	19	26	21	21	24	26	23
Art	37	28	34	42	47	55	56	46	47	40
Arts Administration	11	7	7	7	9	9	9	4	9	4
Biochem. and Molecular Biology	35	36	42	44	52	47	62	65	67	72
Biology	151	179	175	182	178	202	189	183	161	158
Chemistry	40	35	46	38	39	36	24	20	15	21
Communication	107	101	105	122	145	148	146	159	144	136
Computer Engineering	14	12	19	22	16	21	25	21	16	18
Computer Information Systems	3	1	2	-	-	-	-	-	-	-
Computer Science	11	14	23	27	39	50	48	43	42	47
Criminal Justice	37	38	35	47	57	54	48	55	52	57
English	66	55	50	47	42	49	51	44	40	35
Environmental Science	7	18	21	22	21	21	31	27	23	21
Environmental Studies	2	3	9	9	13	11	7	16	15	13
Foreign Language/Internat'l Studies	33	26	25	17	18	15	14	14	16	14
History	50	38	27	29	35	34	33	30	30	36
Liberal Studies	19	32	32	25	22	13	18	20	15	14
Mathematics	16	18	17	16	13	15	11	12	12	13
Music	29	34	22	22	43	42	35	39	40	43
Music Technology	34	37	35	25	12	6	-	-	-	-
Philosophy	9	4	3	4	3	6	4	5	4	5
Physics	10	10	14	17	20	15	12	9	10	10
Political Science	39	35	46	48	44	60	67	69	61	39
Psychology	165	182	191	206	215	196	179	198	224	244
Sociology	14	11	15	13	18	19	17	19	27	27



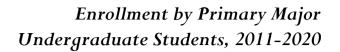


School or College										
Primary Major	2011	2012	2013	2014	2015	2016	2017	2018	2019	2020
Spanish	5	4	4	8	6	6	4	7	4	3
Theatre	8	8	10	9	15	18	16	13	13	14
Theology	7	6	8	4	7	9	7	6	6	7
Non-Degree	38	80	81	81	66	76	68	61	71	52
Exchange	22	32	25	19	13	11	4	12	11	-
Metroversity	2	4	9	1	7	5	5	4	4	4
High School	-	35	30	44	34	47	49	32	45	43
Postbaccalaureate	13	9	15	16	9	2	-	-	-	-
Other	1	-	2	1	3	11	10	13	11	5
ubel School of Business	348	350	362	352	360	341	335	354	359	377
Accounting	103	83	96	95	85	79	82	87	94	90
Certificate	11	15	12	12	13	12	8	14	9	9
Business Administration	186	194	192	182	194	182	187	179	183	207
Economics	23	21	26	28	24	19	15	21	19	24
Finance	25	37	36	35	44	49	43	53	54	47
Non-Degree	-	1	-	-	-	-	-	-	-	-
hornton School of Education	135	169	169	150	162	147	136	140	133	118
Elementary	89	116	119	109	114	91	78	84	85	88
Middle Grades	29	25	19	20	16	17	12	10	8	8
Secondary Education	11	21	30	21	31	39	45	46	40	22
Non-Degree	6	7	1	-	1	-	1	-	-	-





Primary Major	2011	2012	2013	2014	2015	2016	2017	2018	2019	2020
College of Health Professions	0	0	0	0	0	0	5	20	20	14
Health Sciences	-	-	-	-	-	-	5	20	20	14
General	-	-	-	-	-	-	5	19	11	8
Executive Leadership	-	-	-	-	-	-	-	1	6	4
Senior Living Leadership	-	-	-	-	-	-	-	-	3	2
Non-Degree	-	-	-	-	-	-	-	-	-	-
School of Movement and Rehabilitation Sciences	222	231	221	230	237	259	245	233	213	216
Exercise Science	199	212	213	217	219	229	201	192	181	174
Physical Therapy (Early-entry DPT)	22	16	7	11	11	5	7	12	4	3
Sports Administration	-	-	-	-	7	23	36	28	28	38
Non-Degree	1	3	1	2	-	2	1	1	-	1
Lansing School of Nursing and Clinical Sciences	606	586	590	549	521	523	484	483	521	496
Medical Laboratory Science	14	22	17	17	13	21	15	4	6	8
Accelerated	5	9	9	13	8	2	-	-	-	-
General	7	12	7	2	2	15	11	-	3	7
Certificate	2	1	1	2	3	4	4	4	3	1
Pre-Medical Laboratory Science	23	12	8	5	10	2	9	6	7	16
Nursing (BSN)	394	410	410	374	330	327	293	307	327	322
Accelerated	112	121	125	112	101	118	95	116	147	114
General	245	254	254	248	221	204	197	191	180	208
RN to BSN (Bellarmine)	2	4	8	3	8	5	1	-	-	-
RN to BSN (Hospital)	35	31	23	11	-	-	-	-	-	-
Pre-Nursing (General)	134	97	112	123	137	129	125	122	127	100
Radiation Therapy	-	-	-	-	-	10	7	8	11	15
Pre-Radiation Therapy	-	-	-	-	-	2	3	13	17	13
Respiratory Therapy	24	33	38	19	17	23	22	17	21	14

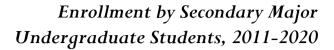




School or College										
Primary Major	2011	2012	2013	2014	2015	2016	2017	2018	2019	2020
Accelerated	2	-	5	3	5	-	-	-	-	-
General	22	33	33	16	12	23	22	17	21	14
Pre-Respiratory Therapy	11	7	3	10	14	9	10	4	5	8
Non-Degree	6	5	2	1	-	-	-	2	-	-
School of Continuing and Professional Studies	14	14	8	1	-	-	-	-	-	-
Applied Information Technology	14	14	8	1	-	-	-	-	-	-
Undecided	98	109	122	145	148	124	137	113	116	97
Total	2,438	2,531	2,588	2,579	2,649	2,648	2,544	2,552	2,552	2,484



Secondary Major	2011	2012	2013	2014	2015	2016	2017	2018	2019	2020
Bellarmine College	179	181	198	175	196	170	194	203	207	209
Actuarial Science	1	-	-	-	-	4	-	1	1	1
Art	9	8	5	2	1	5	3	6	4	4
Arts Administration	-	-	2	3	2	-	1	-	-	-
Biochem. and Molecular Biology	1	-	-	-	-	-	-	-	2	1
Biology	6	3	6	2	6	3	1	2	2	2
Chemistry	1	-	1	-	2	1	1	-	1	1
Communication	15	17	14	7	8	7	12	13	8	6
Computer Engineering	-	2	1	1	-	-	-	-	-	1
Computer Information Systems	-	-	-	-	-	-	-	-	-	
Computer Science	-	-	1	-	1	3	1	-	-	
Criminal Justice	12	11	14	7	6	9	17	16	25	29
Design, Arts, and Technology	5	15	41	54	58	66	53	44	47	51
English	15	12	11	12	18	11	17	21	22	14
Environmental Science	-	-	1	2	3	-	_	-	_	
Environmental Studies	2	2	1	2	2	1	1	1	_	1
Foreign Language/Internat'l Studies	8	7	5	3	6	6	7	2	3	1
History	9	18	15	14	9	6	7	11	5	7
Liberal Studies	-	-	1	-	-	-	-	-	-	
Mathematics	6	9	10	4	9	1	10	12	11	8
Music	14	8	14	7	8	4	4	5	8	8
Music Technology	4	4	2	5	3	1	1	-	-	
Philosophy	6	3	1	3	2	3	3	2	3	2
Physics	-	-	1	-	-	-	-	-	-	
Political Science	23	17	13	13	15	8	12	17	18	22
Psychology	30	23	17	11	21	20	18	21	21	28





School or College	2011	2042	2042	204.4	2045	2042	2047	2042	2042	2000
Secondary Major	2011	2012	2013	2014	2015	2016	2017	2018	2019	2020
Sociology	6	14	12	13	7	5	12	11	10	9
Spanish	1	4	5	4	3	2	1	3	2	3
Theatre	2	1	3	4	4	1	6	7	10	8
Theology	3	3	1	2	2	3	6	8	4	2
Rubel School of Business	58	67	68	64	56	44	41	52	59	71
Accounting	4	4	9	5	3	8	6	9	9	9
Certificate	-	-	-	-	-	2	-	-	1	1
Business Administration	16	19	12	10	8	13	5	8	7	8
Economics	20	22	26	26	29	14	19	21	18	22
Finance	18	22	21	23	16	7	11	14	24	31
Thornton School of Education	118	143	137	129	130	109	90	94	93	96
Learning and Behavior Disorders	118	141	137	129	130	108	90	94	93	96
Secondary Education	-	2	-	-	-	1	-	-	-	-
College of Health Professions	-	-	1	-	-	7	13	12	13	14
Exercise Science	-	-	-	-	-	2	-	-	-	-
Health Sciences	-	-	-	-	-	-	2	5	4	4
Medical Laboratory Science	-	-	-	-	-	-	-	-	-	1
Nursing	-	-	1	-	2	-	1	-	-	-
Sports Administration	-	-	-	-	-	5	10	7	9	9
School of Continuing and Professional Studies	1	2	-	-	-	-	-	-	-	-
Applied Information Technology	1	2	-	-	-	-	-	-	-	-
Total	356	393	404	368	382	330	338	361	372	390



Program (Degree)	2011	2012	2013	2014	2015	2016	2017	2018	2019	2020
Bellarmine College	50	59	43	44	39	28	38	35	24	33
Communication (MAC)	42	41	34	32	23	15	19	13	10	11
Digital Media (MSDM)	-	-	-	-	9	13	19	21	14	20
Spirituality (MAS)	8	11	9	10	7	-	-	-	-	
Non-Degree	-	7	-	2	-	-	-	1	-	2
Spirituality	-	6	-	2	-	-	-	-	-	
Other	-	1	-	-	-	-	-	1	-	2
Rubel School of Business	194	187	170	149	128	99	98	128	125	130
Business Administration (MBA)	194	178	159	142	121	89	90	125	125	129
Executive	25	24	21	27	25	10	22	27	17	22
Weekend	67	66	57	53	53	37	33	39	43	4
Weeknight	102	88	81	62	43	42	35	59	65	6
Taxation (MST)	-	9	11	7	7	8	6	3	-	
Business Analytics (Cert.)	-	-	-	-	-	-	-	-	-	
Non-Degree	-	-	-	-	-	2	2	-	-	
hornton School of Education	279	343	323	529	701	859	737	313	264	26 ⁻
Education (Ed.D.)	28	36	60	69	50	5	5	11	9	!
Education and Social Change (Ph.D.)	20	30	00	03	30	57	45	49	51	6
Leadership in Higher Education (Ph.D.)	-	-	-	-	19	24	28	30	32	2
Education Specialist (Ed.S.)	17	19	16	24	42	31	12	8	6	
Education (MAED)	53	50	55	36	31	55	78	66	39	6
Elementary Education	1	2	-	-	-	-	-	-	-	
Learning and Behavior Disorders	5	4	3	3	5	5	-	1	1	
Literacy Specialist	24	22	21	20	18	38	65	54	31	18
Teacher Leadership	23	22	31	13	8	12	13	11	7	4:
										2



School or College	0044	0046	0040	004.6	0045	0046	2017	0040	0040	0000
Program (Degree)	2011	2012	2013	2014	2015	2016	2017	2018	2019	2020
Teaching (MAT)	173	150	120	112	95	83	70	58	43	28
Elementary Education	82	70	58	46	41	35	30	28	18	11
Middle Grades Education	48	43	31	28	20	17	12	7	6	6
Secondary Education	43	37	31	38	34	31	28	23	19	11
Non-Degree	8	88	72	288	464	604	499	81	56	39
Level II Principal Certification	-	-	-	8	24	22	20	10	11	6
Outreach Program for Educators	-	59	31	262	431	569	455	52	41	24
Rank I	7	11	18	15	8	12	23	19	4	9
Other	1	18	23	3	1	1	1	-	-	-
College of Health Professions	1	4	7	6	10	19	11	20	29	37
Health Professions Education (Ph.D.)	-	-	-	-	-	-	-	2	17	24
Health Science (MHS)	1	4	7	6	10	19	11	18	12	13
School of Movement and Rehabilitation Sciences	119	133	161	179	193	205	214	214	221	227
Physical Therapy (DPT)	119	133	161	179	193	205	211	203	211	218
Athletic Training (MSAT)	-	-	-	-	-	-	3	11	10	9
School of Nursing and Clinical Sciences	124	133	118	106	104	86	97	103	115	113
Nurse Practice (DNP)	33	23	21	21	16	17	22	14	27	25
Medical Lab Science (MHS)	-	-	-	-	-	-	7	8	7	4
Nursing (MSN)	81	102	93	78	82	67	67	69	67	75
Respiratory Therapy (MHS)	-	-	-	-	-	-	1	9	14	9
Non-Degree	10	8	4	7	6	2	-	3	-	-
School of Continuing and Professional Studies	25	13	3	11	27	25	15	-	-	-
Analytics (MSA)	-	-	-	11	27	25	15	-	-	-
Applied Information Technology (MSAIT)	25	13	3	-	-	-	-	-	-	-
	792	872	825	1,024	1,202	1,321	1,210	813	778	801





Undergraduate Notes

- 1. All counts shown in the tables above represent official census, unduplicated headcounts using the IPEDS standard.
- 2. High School students who were enrolled in the ACES Program are not included in this report.
- 3. Non-degree students are counted in Bellarmine College (Arts & Sciences) unless they have an affiliation with a specific BU School or College.
- 4. The standalone Music Technology bachelor's program is now part of the Bachelor of Music program and is not accepting new students.
- 5. The Medical Laboratory Science Certificate is only offered to visiting students from IU Southeast.
- 6. The Design, Arts, and Technology bachelor's program can only be added as a second major.
- 7. The Radiation and Pre-Radiation Therapy bachelor's programs were absorbed from St. Catherine's in the 2016-2017 academic year.

Graduate Notes

- 1. The Education Specialist (Ed.S.) degree program was formerly called the Principalship program.
- 2. The Outreach Program for Educators (OPED) was formerly called Thornton Teachers Academy.
- 3. The College of Health Professions was called the Lansing School of Nursing and Health Sciences until June 2017.
- 4. The MHS programs in Medical Laboratory Science and Respiratory Therapy were added in the 2016-2017 academic year.
- 5. The M.S. in Athletic Training was added in the 2016-2017 academic year.
- 6. The Certificate in Business Analytics was added in the 2020-2021 academic year.