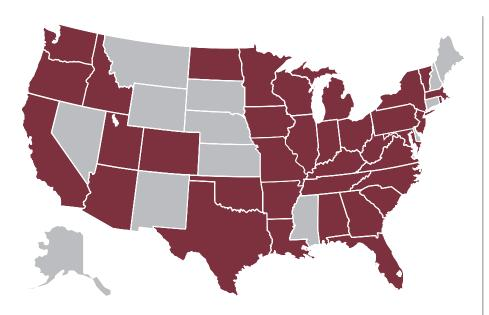
#KnightsGetHired

Class of 2022 outcomes, six months after commencement

Data collection and analysis provided by the Bellarmine Career Development Center



KNIGHTS NATION, USA

Grads are working and studying in 36 U.S. states, plus D.C., and 6 international destinations. Many stay local, with 70% of graduates choosing to call the Louisville MSA home.

ACADEMICS AND EARNINGS

877 DEGREES AWARDED573 Rachelor's and

573 Bachelor's and 304 Master's/Doctoral

91% OF GRADUATES
PARTICIPATED IN 90+ HOURS
OF EXPERIENTIAL LEARNING

Experiential learning includes internships, teaching, clinicals, scientific research, and other relevant work experiences

\$62K

AVERAGE EARNINGS
Graduate Degree Grads

22% of working grads reported earnings

\$50K

AVERAGE EARNINGS
Bachelor's Degree Grads

24% of working grads reported earnings

OUR TALENT PIPELINE

98%

OF GRADUATES REPORT WORKING OR CONTINUING EDUCATION within 6 months of commencement

81% of Class of 2022 is represented in this outcome



EMPLOYMENT SECTORS
Healthcare 41%

Business Services 30%

Education and Community Impact 21% Other 5%

Tech/Analytics 3%

95% of graduates are pursuing FULL-TIME OPPORTUNITIES IN THEIR CAREER FIELD OF INTEREST



WANT MORE BELLARMINE OUTCOME INFORMATION?

Check out www.bellarmine.edu/blog to learn more about our students and alumni, their achievements and the impact they are having beyond Bellarmine.

BACHELOR'S GRADUATES

28% 23%

received a Pell Grant

are the first in their family to earn a college degree

are students of color

are studentathletes

21% 17% 49%

share one or more of the following identities: student of color, first generation, and/or Pell-eligible

DEGREE OUTCOMES



BACHELOR'S DEGREES

68% Working

30% Continuing Education

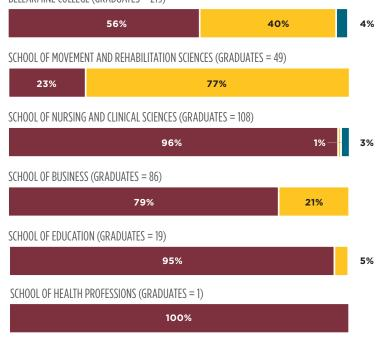
2% Still Looking



BACHELOR'S DEGREE OUTCOMES BY SCHOOL

Working • Continuing Education • Still Looking

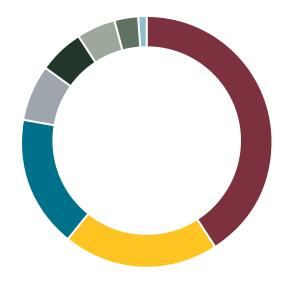
BELLARMINE COLLEGE (GRADUATES = 219)



BACHELOR'S DEGREE STUDENTS CONTINUING EDUCATION

of undergraduates continuing their education CHOSE TO DO SO AT **BELLARMINE UNIVERSITY.**

GRADUATE FIELDS OF STUDY



Healthcare 41%

Business Administration 20%

Social Sciences 17%

STEM 7%

Education 6%

Other 5%

Law 3%

Communication 1%